# **DuPont Fuel Cells**

# DuPont<sup>™</sup> Nafion<sup>®</sup> PFSA Membranes

# **HP Membrane**

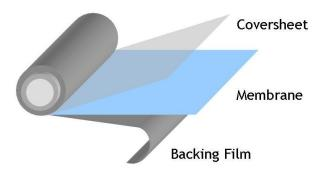
# **Description**

Nafion<sup>®</sup> PFSA membranes are widely used for Proton Exchange Membrane (PEM) fuel cells, water electrolysis, and energy storage flow batteries. The membrane performs as a separator and solid electrolyte in a variety of electrochemical cells that require the membrane to selectively transport cations across the cell junction.

DuPont<sup>™</sup> Nafion<sup>®</sup> HP membrane is an extended-lifetime reinforced membrane based on chemically stabilized perfluorosulfonic acid/PTFE copolymer in the acid (H<sup>+</sup>) form. The reinforcement improves the membrane's handling and physical properties. When the reinforcement is combined with the chemically stabilized polymer, the membrane exhibits both substantially lower fluoride ion release and longer operating durability under fuel cell conditions.

The membrane is positioned between a backing film and a coversheet. This composite is wound on a plastic core, with the backing film on the core-side, as shown in Figure 1. A 6 inch ID plastic roll core is standard.

#### Figure 1: Roll Unwind Orientation (Coversheet Facing Out)



The backing film facilitates transporting the membrane into automated MEA fabrication processes, while the coversheet protects the membrane from exposure to the environment during intermediate handling and processing. In addition, the coversheet (in combination with the backing film) eliminates rapid changes in the membrane's moisture content, and stabilizes the dimensions of the membrane when removed from the roll.



# **Properties of Nafion<sup>®</sup> PFSA Membrane**

# A. Thickness and Basis Weight Properties<sup>1</sup>

Membrane Type	Typical Thickness (micrometer)	Basis Weight (g/m <sup>2</sup> )
HP	20	40

# **B.** Physical Properties

	Typical Values		
Property <sup>2</sup>	MD	TD	Test Method
Physical Properties			
- measured at 50% RH, 23 °C			
Tensile Strength, max., MPa	38	41	ASTM D 882
Non-Std Modulus, MPa			ASTM D 882
Elongation to Break, %			ASTM D 882

### **C.** Other Properties

Property	Typical Values	Test Method
Conductivity <sup>3</sup> , S/cm		DuPont NAE305
- In-Plane	> 72.0	
- Through-Plane	> 50.5	
Hydrogen Crossover <sup>4</sup> , (ml/min⋅cm <sup>2</sup> )	< 0.015	DuPont

# **D. Hydrolytic Properties**

Property	Typical Values	Test Method
Hydrolytic Properties		
Water content, % water <sup>5</sup>	5.0 ± 3.0%	ASTM D 570
Water uptake, % water <sup>6</sup>	50.0 ± 5.0%	ASTM D 570
Linear expansion, % increase		
from 50% RH, 23 °C to water soaked, 23 °C	1% (MD), 5% (TD)	DuPont
from 50% RH, 23 °C to water soaked, 100 °C	3% (MD), 11% (TD)	DuPont

1 Measurements taken with membrane conditioned to 23 °C, 50% RH.

<sup>&</sup>lt;sup>2</sup> Where specified, MD - machine direction, TD - transverse direction. Condition state of membrane given.

 <sup>&</sup>lt;sup>3</sup> Conductivity measurements a 23 °C, 100% RH.
<sup>4</sup> Hydrogen crossover measured at 65 °C, 100% RH. This is not a routine test.
<sup>5</sup> Water content of membrane conditioned to 23 °C and 50% RH (dry weight basis).

<sup>&</sup>lt;sup>6</sup> Water uptake from dry membrane to conditioned in water at 100 °C for 1 hour (dry weight basis).

# **Order and Packaging Information**

The standard product dimensions for membrane rolls include:

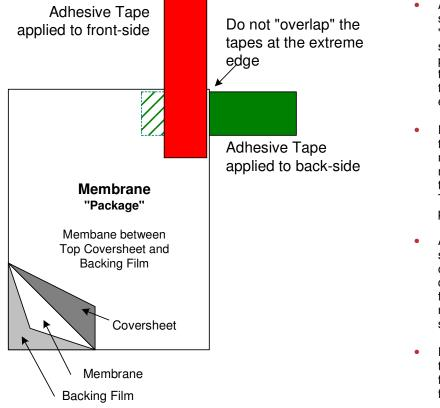
- Width: Standard width is 12-in (305-mm); other widths are available from 190mm to 368mm in 3.175mm increments on special order
- Length: 100-meter standard roll lengths, and intermediate lengths of 20-meter and 50-meter are available on special order.

There is a 100-m<sup>2</sup> minimum order requirement for **non-standard** roll widths; and a per roll packaging surcharge for standard widths in non-standard lengths less than 100-meters. Please contact DuPont Customer Service for details and availability.

Rolls are splice-free. Multiple rolls may be shipped to meet orders for non-standard lengths.

The water content and conditioning of the membrane will affect its dimensions, and the change may not be symmetrical in the length, width, and thickness directions. Once the cover sheet and backing film are removed, the membrane will respond to the environmental conditions of the workplace. If the membrane remains on the backing film, the membrane's response to relative humidity conditions, for example, may cause the combination of membrane/backing film to curl. In addition, certain manufacturing steps performed by the customer also may affect the membrane's dimensions and flatness.


# Separating HP Membrane from the Coversheet and Backing Film:



- Attach tapes to front and back sides of the membrane
  "package" at one corner, as shown in the diagram. To prevent the tapes from sticking to each other, do not "overlap" the adhesive surfaces at the extreme edges.
- Pull the tapes apart to separate the coversheet from the membrane/backing film. The membrane typically adheres to the backing film during this step. The coversheet is 1-mil polyester film.
- Attach tapes to the membrane side and the backing film side at one corner, as shown in the diagram. To prevent the tapes from sticking to each other, do not "overlap" the adhesive surfaces at the extreme edges.
- Pull the tapes apart to separate the membrane from the backing film, which a 3-mil polyester film.

# **Product Labeling**

A self-adhesive product label, similar to Figure 2, is located on the inside of the roll core and on the outside over-wrap of each roll which indicates the roll's width and length in Metric and English units.



#### Figure 2: Finished Product Roll Label

- **GMC (D code)** is a product setup code specific to the thickness, roll width and length, and other packaging features.
- **BN** is a 2-part code, with the first part identifying the production lot, and the second part indicating the master roll number (wide-stock roll before slitting).
- Manufacture Date is the wide-stock roll's slit date (mm/yyyy).
- Tracking Code / Bar Code generated for each product roll.

#### **Recommended Roll Storage Conditions**

Unopened roll packages of Nafion<sup>®</sup> PFSA membrane should be stored in the original shipping box, out of direct sunlight, and in a climate-controlled environment, maintained at 10 to 30 °C, and 30 to 70% relative humidity. Before opening the package, pre-condition the membrane roll to the processing area temperature for 24 hours.

Once opened and exposed to the environment, the membrane will equilibrate to the ambient relative humidity, and change in dimensions accordingly. Membrane order dimensions are specified and measured at 23°C and 50% Relative Humidity.

#### **Handling Practices**

Ventilation should be provided for safe handling and processing of Nafion<sup>®</sup> PFSA membrane. The amount of local exhaust necessary for processing Nafion<sup>®</sup> PFSA membrane at elevated temperatures will depend on the combined factors of membrane quantity, temperature, and exposure time.

#### **Scrap Disposal**

Preferred disposal options are (1) recycling and (2) landfill. Incinerate only if incinerator is capable of scrubbing out hydrogen fluoride and other acidic combustion products. Treatment, storage, transportation, and disposal must be in accordance with applicable federal, state/provincial and local regulations.

#### **Static Discharges**

The composite structure and individual layers can pick up a strong charge of static electricity because of the good dielectric properties of the Membrane, Backing Film, and Coversheet. Unless this charge is dissipated as it forms, by using ionizing radiation devices or special conducting metal tinsel, it can build to thousands of volts and discharge to people or metal equipment. In dust- or solvent-laden air, a flash fire or an explosion could follow. Extreme caution is needed to prevent static accumulation when using flammable solvents while coating membrane surfaces. Solvent-coating equipment should incorporate the means for detecting and extinguishing fire.

#### Safe Handling and Use of Nafion® PFSA Membranes

The following information should be reviewed before handling and processing Nafion<sup>®</sup> PFSA Membranes:

- "Safe Handling and Use of Perfluorosulfonic Acid Products" bulletin (DFC301.0708).
- "Guide to Safe Handling of Fluoropolymer Resins", Fourth Edition, November 2005, Published by the Fluoropolymers Division of the Society of the Plastics Industry, Inc.

#### For information about product offerings from DuPont Fuel Cells, contact:

#### UNITED STATES, CANADA, MEXICO and CENTRAL AMERICA

Nafion<sup>®</sup> Membranes and Dispersions MEA Components DuPont Fuel Cells P.O. Box 80701 Wilmington, DE 19880-0701 Fax: (302) 355-0828

#### EUROPE, MIDDLE EAST and AFRICA

#### Nafion<sup>®</sup> Membranes and Dispersions DuPont Via A. Volta 16

20093 Cologno Monzese Milano, Italy Fax: +39.02.27300969

#### JAPAN

DuPont Kabushiki Kaisha 4th Floor Chiyoda Honsha Bldg. 5-18, Sarugaku-cho 1-chrome Chiyoda-Ku, Tokyo 101-0064 Fax: (03) 5281-5899

#### CHINA

DuPont China Holding Co., Ltd. 15th Floor, Shui On Plaza 333 Huai Hai Road (Central) Shanghai 200021, China

#### TAIWAN

DuPont Taiwan Limited Hung Kuo Bldg. 13th Floor, 167 Tun Hwa North Road Taipei, Taiwan 105

# fuelcells.dupont.com

#### **MEA Components**

DuPont 2 Chemin du Pavillion CH-1228 Le Grand-Saconnex Geneva, Switzerland Fax: +41.22.717.5411

#### SOUTH AMERICA

DuPont do Brasil SA Alameda Itapecuru, 506 – Alphaville Barueri - S.P. Brazil CEP 06454-080

#### KOREA

DuPont Korea, Inc. 3-5th Floors, Asia Tower #726 Yeoksam-dong, Kangnam-Ku Seoul 135-719 Korea

#### INDIA

E.I. DuPont India Pvt. Ltd. DLF Plaza Tower DLF Qutab Enclave, Phase 1 Gurgaon 122 002 Haryana, India



The miracles of science™

Copyright © 2010 DuPont or its affiliates. The DuPont Oval Logo, DuPont<sup>™</sup>, The miracles of science<sup>™</sup>, and Nafion<sup>®</sup> are trademarks or registered trademarks of E. I. du Pont de Nemours and Company or its affiliates. DFC211.0310

The data listed here fall within the normal range of product properties, but they should not be used to establish specification limits nor used alone as the basis of design. This information is based on technical data that DuPont believes to be reliable. It is intended for use by persons having technical skill and at their own discretion and risk. This information is given with the understanding that those using it will satisfy themselves that their particular conditions of use present no health or safety hazards. Because conditions of product use are outside our control, DuPont makes no warranties, express or implied, and assumes no obligation or liability in connection with any use of this information or for results obtained in reliance thereon. The disclosure of the information is not a license to operate under or a recommendation to infringe any patent of DuPont or others.

**Caution:** Do not use in medical applications involving permanent implantation in the human body. For other medical applications, see "DuPont Medical Caution Statement", H-50102.